



Quilt is 72" x 90".



Quilt is 72" x 90".

Fabric Cutting

There are four color groups in the fabric line: green, ultramarine, ocean, and orchid. Sort the fat eighths into the four color groups.

Blocks

From EACH of the four color groups cut 5-4¹/₂" x 18¹/₂" strips 1-3¹/₂" x 18¹/₂" strips 5-2¹/₂" x 18¹/₂" strips 5-2" x 18¹/₂" strips

From EACH of the four prints cut $2-5\frac{1}{2}$ " x $18\frac{1}{2}$ " strips $2-6\frac{1}{2}$ " squares

Background

4-18¹/₂" x width of fabric strips From the strips, cut 24-18¹/₂" x 2¹/₂", 12-18¹/₂" x 4¹/₂", 20-18¹/₂" x 2", and 8-18¹/₂" x 1¹/₂" strips

1-6¹/₂" x width of fabric strip From the strip, cut 4-6¹/₂" squares

Binding

8-2¹/₂" x width of fabric strips Sew the strips end to end for the binding.

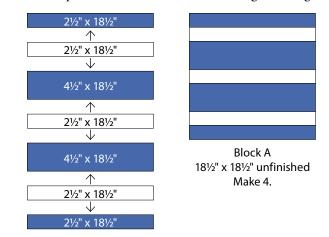
moda

Construction Use ¹/₄" seams and press in the direction of the arrows.

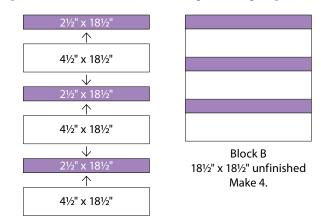
There are four color groups in the fabric line: green, ultramarine, ocean, and orchid. There are five different blocks. Each block is made using one color group and the background.

Blocks A, B, C, D, and E

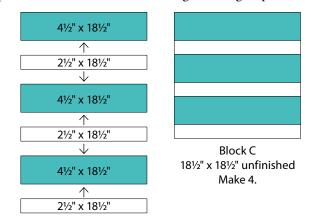
(A) Block A: Join 2-2¹/₂" x 18¹/₂" and 2-4¹/₂" x 18¹/₂" strips from one colorway, and 3-2¹/₂" x 18¹/₂" background strips as shown to make 1 block. Repeat to make 4 blocks, each using 1 color group.



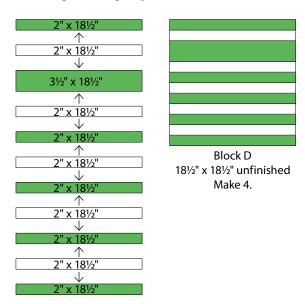
(B) Block B: Join 3-2¹/₂" x 18¹/₂" strips from one colorway, and 3-4¹/₂" x 18¹/₂" background strips as shown to make 1 block. Repeat to make 4 blocks, each using 1 color group.



(C) Block C: Join 3-4¹/₂" x 18¹/₂" strips from one colorway, and 3-2¹/₂" x 18¹/₂" background strips as shown to make 1 block. Repeat to make 4 blocks, each using 1 color group.

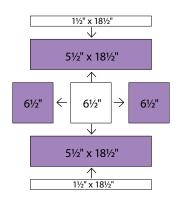


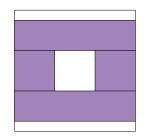
(D) Block D: Join 5-2" x 18¹/₂" and 1-3¹/₂" x 18¹/₂" strips from one colorway, and 5-2" x 18¹/₂" background strips as shown to make 1 block. Repeat to make 4 blocks, each using 1 color group.



-la \mathcal{T}

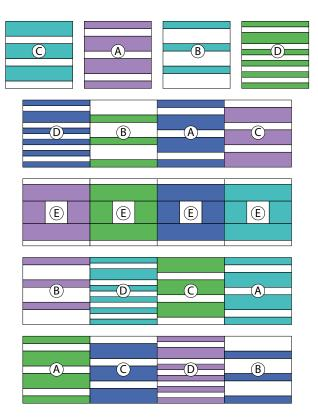
(E) Block E: Join 2-5¹/₂" x 18¹/₂" strips and 2-6¹/₂" squares from one print, and 2-1¹/₂" x 18¹/₂" strips and 1-6¹/₂" background square as shown to make 1 block. Repeat to make 4 blocks, each using 1 of the 4 prints.






Block E 18½" x 18½" unfinished Make 4.

2 Arrange and sew 5 rows of 4 blocks each as shown. Press the seams in opposite direction from row to row. Join the rows. Layer, quilt and bind.





Quilt is 721/2" x 901/2" unfinished.



Quilt is 72" x 90".

Fabric Requirements

Blocks A, B, C, and D

1 Horizon Fat Eighth Bundle (27180F8) (40-9" x 22" strips; this will give you a generous assortment of prints.)

Block E

4 prints ½ yard EACH (27190 15, 27194 14, 27190 13, 27197 14)

Background

2¹/₂ yards (Bella Solid 9900 200)

Binding

³⁄₄ yard (27194 26)

Backing: 5¹/₂ yards


Featured fabric is Horizon by Kate Spain



M O D A F A B R I C S . C O M PS27180 — Suggested Retail \$6.00



Horizon by Kate Spain shown by 4 groups: green, ultramarine, ocean, and orchid.



Cover quilt is a digital image. Your quilt may vary in appearance