

by Chloe's Closet

Sew & Sew

by Chloe's Closet

Quilt is 78" x 78".

Fabric Requirements

Blocks

1 Layer Cake 33180LC (42-10" squares)

Background: 4 yards

Moda Bella Solid (9900 98)

Side Borders: 5/8 yard (33185 17)

Top & Bottom Borders: 5/8 yard (33184 16)

Binding: 5% yard (33186 25)

Backing: 6½ yards

Featured fabric

Sew & Sem

by Chloe's Closet

Sew & Sew

by Chloe's Closet

Quilt is 78" x 78".

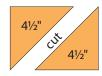
General Information

There are a total of 25–14" finished blocks in the quilt. All the blocks are made using half-triangle squares (HTS).

The light print Layer Cake squares can be used for the background as desired.

Cut the Layer Cake squares into $4\frac{1}{2}$ " squares. Cut the $4\frac{1}{2}$ " squares in half once on the diagonal to make 2 half-square triangles (HST).





Makes 2 half-square triangles. (HST)

To make a half-triangle square (HTS), join 1 Layer Cake print and 1 background half-square triangle. Trim to 4".





Trim to 4". Makes 1 halftriangle square. (HTS)

Cutting

Background

 $2-14\frac{1}{2}$ " x width of fabric strips From the strips, cut $20-14\frac{1}{2}$ " x 4"

15-4½" x width of fabric strips

From the strips, cut 128–4½" squares; cut in half once on the diagonal to make 256 half-square triangles

7–4" x width of fabric strips

From the strips, cut 4–14½" x 4" and 24–4" x 7½"

Side Borders

 $4-4\frac{1}{2}$ " x width of fabric strips

Sew 2 strips end-to-end to make 1 long strip. Make 2. From the long strip, cut $2-4\frac{1}{2}$ " x $70\frac{1}{2}$ " side borders

Top & Bottom Borders

 $4-4\frac{1}{2}$ " x width of fabric strips

Sew 2 strips end-to-end to make 1 long strip. Make 2. From the long strip, cut $2-4\frac{1}{2}$ " x $78\frac{1}{2}$ " side borders

Binding

8–2½" x width of fabric strips Sew the strip end-to-end to make the binding.



Use 1/4" seams.

Press in the direction of the arrows in the diagrams.

Construction

Block 1

Select 3 or 4 prints.

Pink: cut 3-4½" squares;

cut into 6 half-square triangles;

join with background HSTs to make 6 HTS.

Teal: cut 4–4½" squares;

cut into 8 half-square triangles;

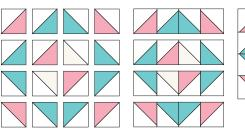
join with background HSTs to make 8 HTS.

Cream: cut 1–4½" square;

cut into 2 half-square triangles;

join with background HST to make 2 HTS.

Arrange and sew 4 half-triangle squares in 4 rows as shown. Press the rows in alternating directions. Join the rows.





Make 1.

Block 2

Select 3 or 4 prints.

Yellow: cut $1-4\frac{1}{2}$ " square;

cut into 2 half-square triangles;

join with background HSTs to make 2 HTS.

Pink: cut $3-4\frac{1}{2}$ " squares;

cut into 6 half-square triangles;

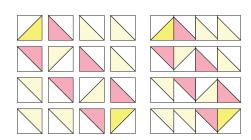
join with background HSTs to make 6 HTS.

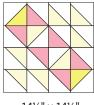
Lt Yellow: cut 4-41/2" square;

cut into 8 half-square triangles;

join with background HST to make 8 HTS.

Arrange and sew 4 half-triangle squares in 4 rows as shown. Press the rows in alternating directions. Join the rows.





14½" x 14½" unfinished Make 1.

Block 3

Select 4 prints.

Orange: cut $2-4\frac{1}{2}$ " squares;

cut into 4 half-square triangles;

join with background HSTs to make 4 HTS.

Yellow: cut 2-4½" squares;

cut into 4 half-square triangles;

join with background HSTs to make 4 HTS.

Green: cut $2-4\frac{1}{2}$ " square;

cut into 4 half-square triangles;

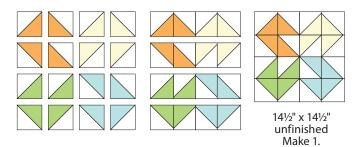
join with background HST to make 4 HTS.

Teal: cut 2-4½" square;

cut into 4 half-square triangles;

join with background HST to make 4 HTS.

Arrange and sew 4 half-triangle squares in 4 rows as shown. Press the rows in alternating directions. Join the rows.



Block 5

Select 3 or 5 prints.

Pink: cut 3–4½" squares;

cut into 6 half-square triangles;

join with background HSTs to make 6 HTS.

Teal: cut 3–4½" squares;

cut into 6 half-square triangles;

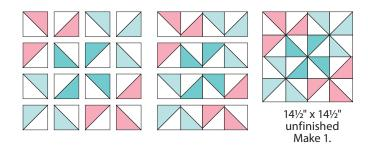
join with background HSTs to make 6 HTS.

dk Teal: cut 2-41/2" square;

cut into 4 half-square triangles;

join with background HST to make 4 HTS.

Arrange and sew 4 half-triangle squares in 4 rows as shown. Press the rows in alternating directions. Join the rows.



moda

Block 4

Select 3 prints.

Green: cut $2-4\frac{1}{2}$ " squares;

cut into 4 half-square triangles;

join with background HSTs to make 4 HTS.

Orange: cut 2-4½" squares;

cut into 4 half-square triangles;

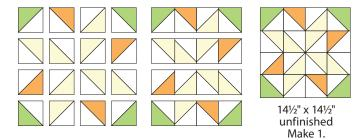
join with background HSTs to make 4 HTS.

Lt Yellow: cut 4-41/2" square;

cut into 8 half-square triangles;

join with background HST to make 8 HTS.

Arrange and sew 4 half-triangle squares in 4 rows as shown. Press the rows in alternating directions. Join the rows.



Block 6

Select 3 prints.

Pink: cut 4-4½" squares;

cut into 8 half-square triangles;

join with background HSTs to make 8 HTS.

Teal: cut 2-4½" squares;

cut into 4 half-square triangles;

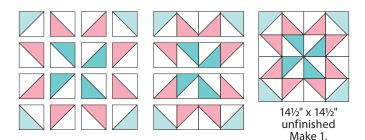
join with background HSTs to make 4 HTS.

dk Teal: cut 2-4½" square;

cut into 4 half-square triangles;

join with background HST to make 4 HTS.

Arrange and sew 4 half-triangle squares in 4 rows as shown. Press the rows in alternating directions. Join the rows.



Block 7

Select 2 or 3 prints.

Orange: cut 4-4½" squares;

cut into 8 half-square triangles;

join with background HSTs to make 8 HTS.

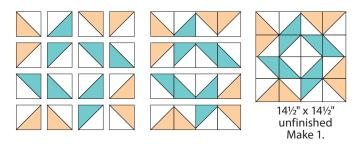
Teal: cut $4-4\frac{1}{2}$ " squares;

cut into 8 half-square triangles;

join with background HSTs to make 8 HTS.

Arrange and sew 4 half-triangle squares in 4 rows as shown.

Press the rows in alternating directions. Join the rows.



Block 9

Select 2 prints.

Pink: cut $4-4\frac{1}{2}$ " squares;

cut into 8 half-square triangles;

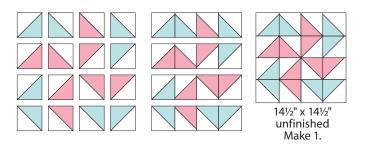
join with background HSTs to make 8 HTS.

Teal: cut $4-4\frac{1}{2}$ " squares;

cut into 8 half-square triangles;

join with background HSTs to make 8 HTS. Arrange and sew 4 half-triangle squares in 4 rows as shown.

Press the rows in alternating directions. Join the rows.



moda

Block 8

Select 2 or 4 prints.

Pink: cut 4-4½" squares;

cut into 8 half-square triangles;

join with background HSTs to make 8 HTS.

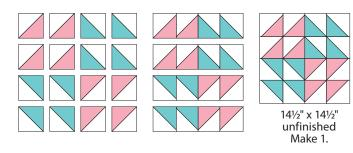
Teal: cut $4-4\frac{1}{2}$ " squares;

cut into 8 half-square triangles;

join with background HSTs to make 8 HTS.

Arrange and sew 4 half-triangle squares in 4 rows as shown.

Press the rows in alternating directions. Join the rows.



Block 10

Select 3 prints.

Green: cut $4-4\frac{1}{2}$ " squares;

cut into 8 half-square triangles;

join with background HSTs to make 8 HTS.

Yellow: cut 3-4½" squares;

cut into 6 half-square triangles;

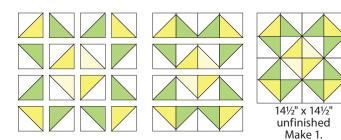
join with background HSTs to make 6 HTS.

lt Yellow: cut 1-4½" square;

cut into 2 half-square triangles;

join with background HST to make 2 HTS.

Arrange and sew 4 half-triangle squares in 4 rows as shown. Press the rows in alternating directions. Join the rows.



Block 11

Select 3 prints.

Pink: cut $2-4\frac{1}{2}$ " squares;

cut into 4 half-square triangles;

join with background HSTs to make 4 HTS.

Teal: cut $4-4\frac{1}{2}$ " squares;

cut into 8 half-square triangles;

join with background HSTs to make 8 HTS.

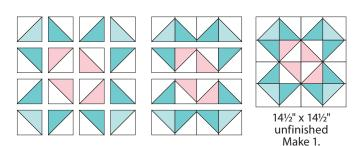
lt Teal: cut 2-4½" square;

cut into 4 half-square triangles;

join with background HST to make 4 HTS.

Arrange and sew 4 half-triangle squares in 4 rows as shown.

Press the rows in alternating directions. Join the rows.



Block 13

Select 3 or 5 prints.

Green: cut $2-4\frac{1}{2}$ " squares;

cut into 4 half-square triangles;

join with background HSTs to make 4 HTS.

Orange: cut $5-4\frac{1}{2}$ " squares;

cut into 10 half-square triangles;

join with background HSTs to make 10 HTS (1 extra).

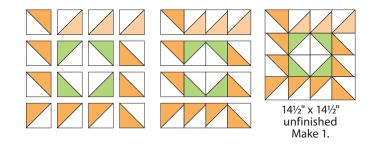
It orange: cut $2-4\frac{1}{2}$ " square;

cut into 4 half-square triangles;

join with background HST to make 4 HTS (1 extra).

Arrange and sew 4 half-triangle squares in 4 rows as shown.

Press the rows in alternating directions. Join the rows.



Block 12

Select 5 or 7 prints.

Pink: cut $2-4\frac{1}{2}$ " squares;

cut into 4 half-square triangles;

join with background HSTs to make 4 HTS.

Green: cut $2-4\frac{1}{2}$ " squares;

cut into 4 half-square triangles;

join with background HSTs to make 4 HTS.

Yellow: cut $2-4\frac{1}{2}$ " squares;

cut into 4 half-square triangles;

join with background HSTs to make 4 HTS.

Teal: cut 1-4½" squares;

cut into 2 half-square triangles;

join with background HSTs to make 2 HTS.

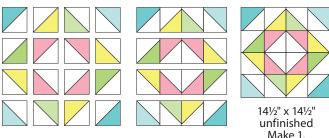
dk Teal: cut 1-41/2" square;

cut into 2 half-square triangles;

join with background HST to make 2 HTS.

Arrange and sew 4 half-triangle squares in 4 rows as shown.

Press the rows in alternating directions. Join the rows.



Block 14 (make 12 blocks varying the print color)

Select 1 print.

Print: cut $2-4\frac{1}{2}$ " squares;

cut into 4 half-square triangles;

join with background HSTs to make 4 HTS.

Arrange and sew 2 half-triangle squares in 2 rows as shown.

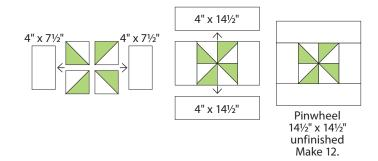
Press the rows in alternating directions. Join the rows.

Add a 4" x 7½" background rectangle to 2 sides of the block

as shown.

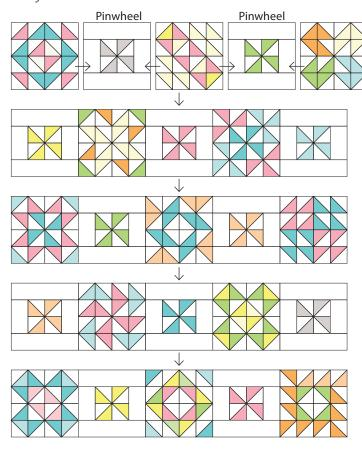
Add a 4" x 141/2" background rectangle to the top and bottom.

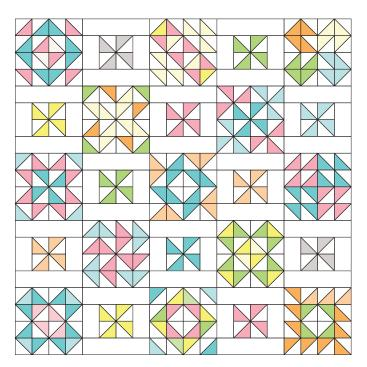
Repeat to make 12 blocks.



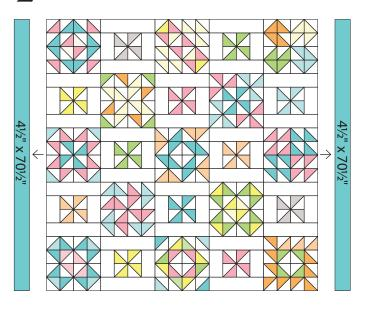


Arrange and sew 5 rows of 5 blocks as shown. Press toward the pinwheel blocks. Join the rows.

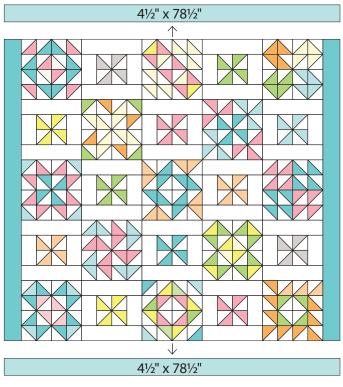




701/2" x 701/2" unfinished



3 Sew the $4\frac{1}{2}$ " x $78\frac{1}{2}$ " borders to the top and bottom. Layer, quilt, and bind.



78" x 78" finished







Stay Connected!

OB B YOU COMMENTED TO THE COMMENT OF THE COMENT OF THE COMMENT OF THE COMMENT OF THE COMMENT OF THE COMMENT O