

Quilt is 48" x 60".

by Gina Martin*
moda



Quilt is 48" x 60".

Fabric Cutting

Scrappy Block Version

Blocks:

From the Fat Quarter Bundle cut 17-12½" squares 6-6½" x 12½" rectangles

Binding:

6-2½" x width of fabrics strips Sew the strips end to end to make the bindng

Solid Block Version

Blocks:


From the solid cut 8-12½" x width of fabric strips From the strips, cut 17-12½" squares and 6-12½" x 6½" rectangles

Binding:

6-2½" x width of fabrics strips Sew the strips end to end to make the bindng

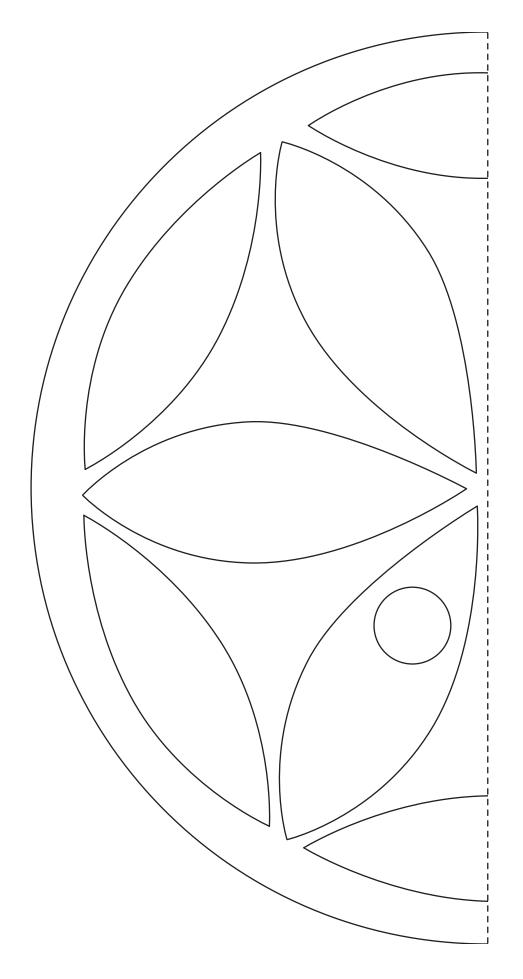
Construction Use 1/4" seams and press in the direction of the arrows.

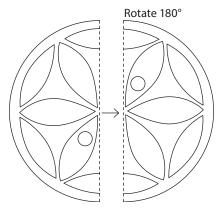
- 1 Prepare the buttons for your favorite appliqué method using the leftover fat quarters or layer cake squares. Appliqué the buttons to the background squares and rectangle.
- Arrange and sew the squares and rectangles in rows as shown. Join the rows.



3 Layer, quilt and bind.

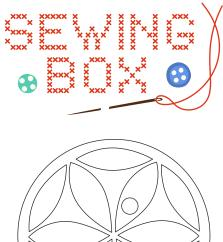
moda



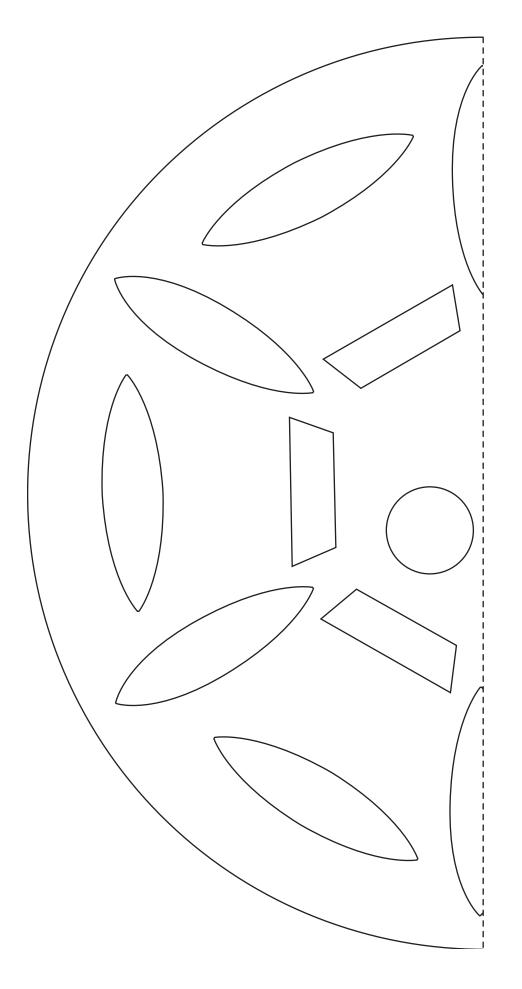


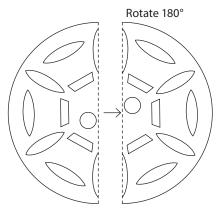


Template is actual size. Seam allowances are not included.



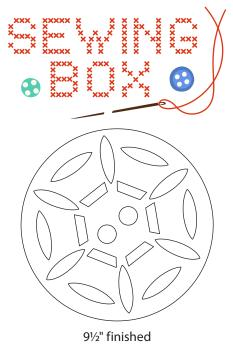
9½" finished

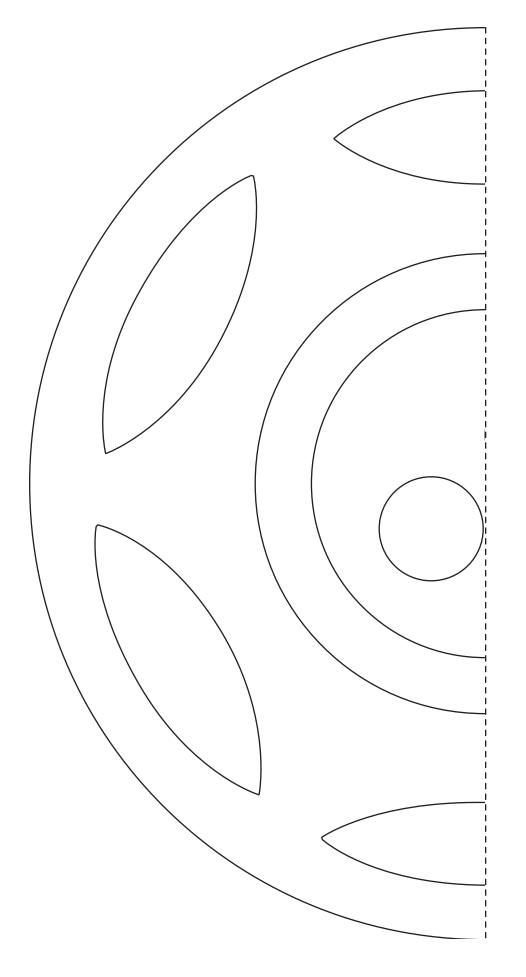


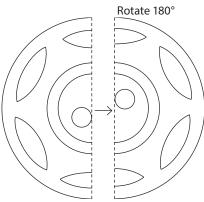




Template is actual size. Seam allowances are not included.








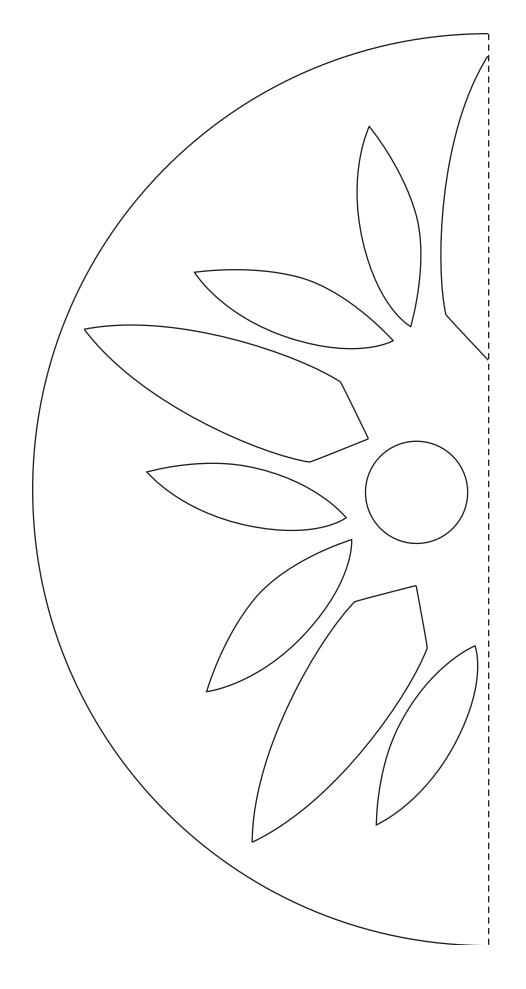


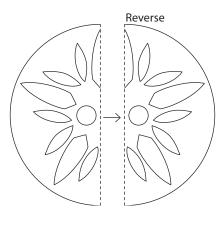
Template is actual size. Seam allowances are not included.





9½" finished






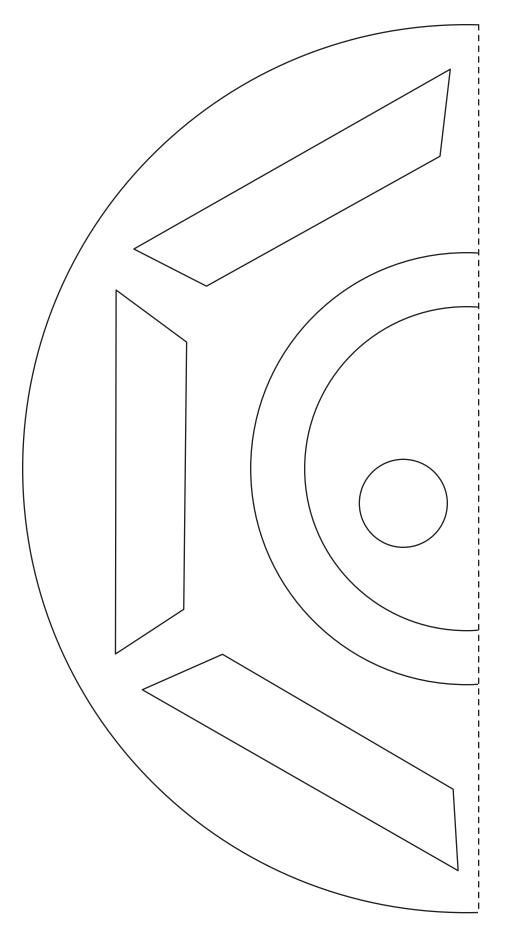


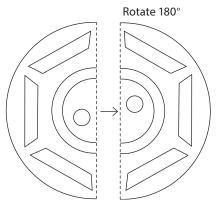
Template is actual size. Seam allowances are not included.





91/2" finished

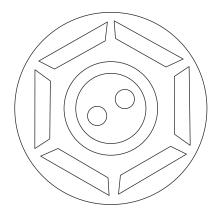






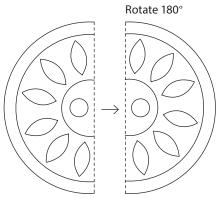
Template is actual size. Seam allowances are not included.





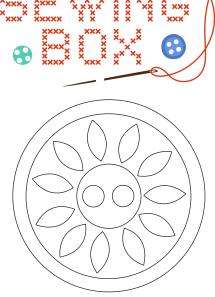
9¼" finished





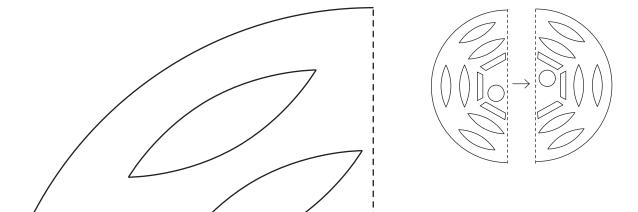


Template is actual size. Seam allowances are not included.



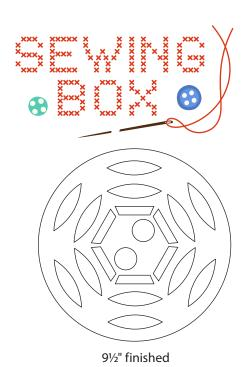
9" finished

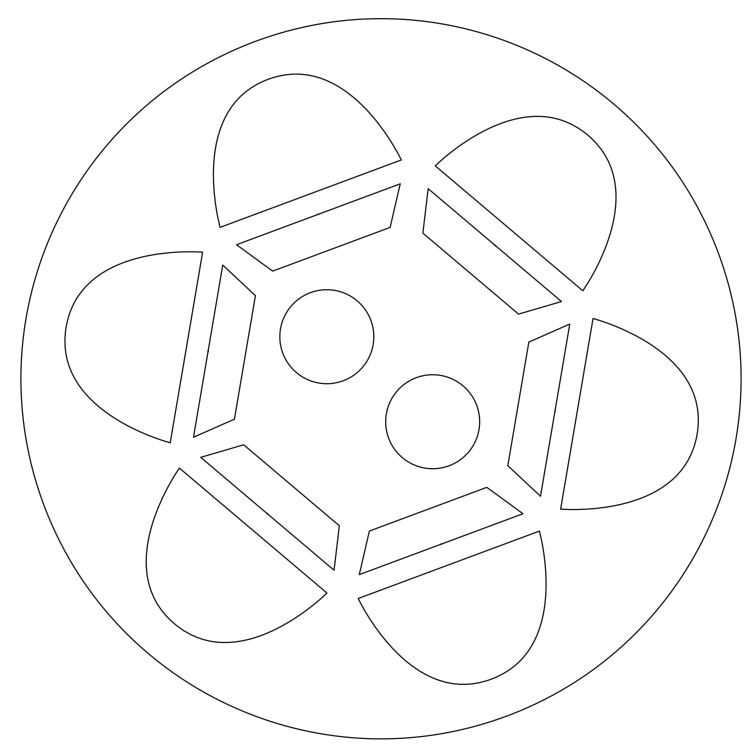




Template is actual size

Template is actual size. Seam allowances are not included.






7½" finished



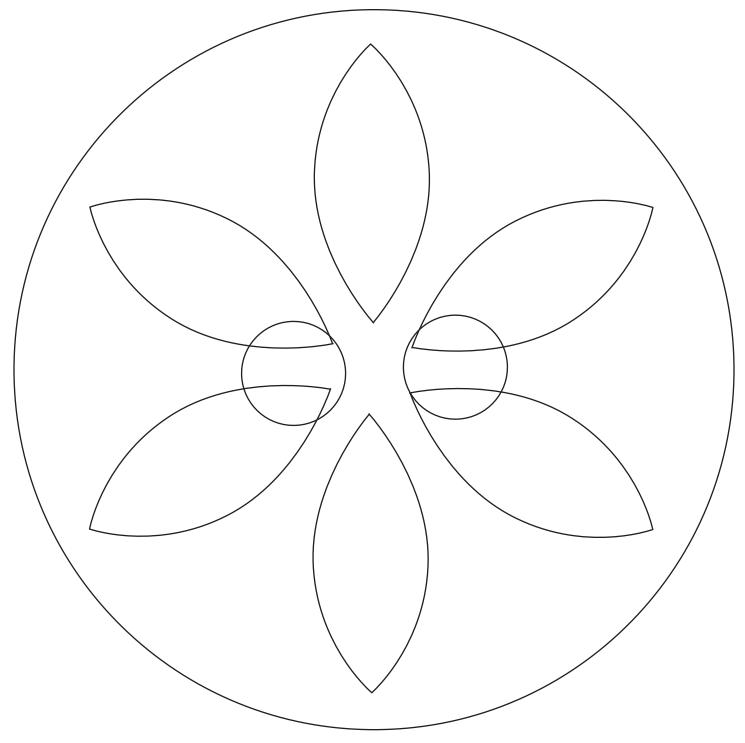
Template is actual size. Seam allowances are not included.




7½" finished




Template is actual size. Seam allowances are not included.



7½" finished



Template is actual size. Seam allowances are not included.



6" finished



Template is actual size. Seam allowances are not included.



Quilt is 48" x 60".

Fabric Requirements

Scrappy Block Version

Scrappy Blocks & Appliqué: 1 Fat Quarter Bundle* (10010AB)

Binding: ½ yard Backing: 3% yards

OR

Solid Block Version

Appliqué:

1 Layer Cake** (10010LC)

Blocks: 3¼ yards Binding: ½ yard Backing: 378 yards

*Sewing Box Fat Quarter Bundle = 30 fat quarters (18" x 21")

**Layer Cake = 40 squares 10" x 10"

Sewing Box features Sewing Box by Gina Martin for Moda

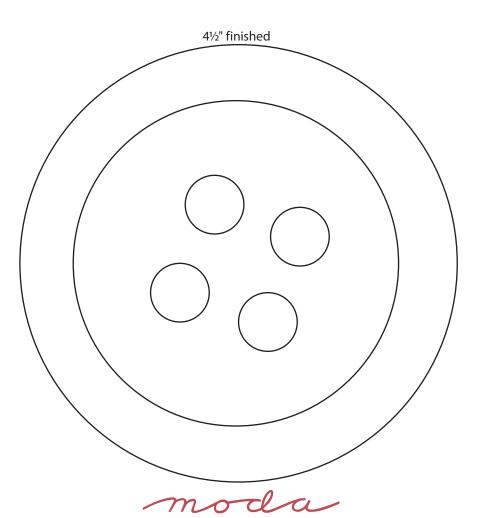
moda

M O D A F A B R I C S . C O M
PS10010 — SUGGESTED RETAIL \$6.00









Templates are actual size. Seam allowances are not included.

